


۲

DOMESTIC ESPRESSO MACHINES





ROCKET ESPRESSO

Rocket Espresso produces the finest espresso machines in the tradition of 'Fatto a Mano' in Italy. Our small team of craftsmen produce both premium domestic and commercial espresso machines, beautifully made with meticulous care and attention to detail.



More importantly, Rocket Espresso machines will deliver the finest espresso in the cup, time after time, with every model designed to meet the needs of today's most exacting espresso customer.



Vintage inspired body panelling, manual control lever machine that combines the best of tradition with industry leading technology and performance.

Thermal stability through the Rocket Espresso fully saturated group system, coupled with digital PID temperature control

Fully saturated group, with manual control of pressure through the lever for pre and post ramping of pump pressure, and a service boiler of 3.6 litres. Direct water connection or built in water reservoir.

EPICA. Superlative precision and control for baristas with an appreciation for style, and function in equal measure.

EPICA FEATURES

- Lever control with manual pressure profiling (no automatic/semiautomatic)
- Graphic colour touch display
- Permanent magnets volumetric pump for absolutely precise and silent operation
- Bodywork all stainless steel
- Boilers all AISI 316L stainless steel made.
- 24 Volt pump, 7.2 litres/min.
- Brew boiler + saturated group assembly: 1.9 litre 1200 W
- Service boiler: 3.6 litre 1400 W
- Maximum power consumption of machine: 1600 W

DIMENSIONS

- 420 x 505 x 645* mm (width x depth x height)
- Weight: 42.4 kg
- Water feed: Hard plumbed operation or pour over operation



R NINE ONE

The R NINE ONE was developed to bring the very best of our commercial machine development programme into a machine capable of outstanding results. Designed for use in a small commercial application or home environment.

Thermal stability through the Rocket Espresso fully saturated group system, coupled with digital PID temperature control

Pre and Post infusion controlled through a full pressure profiling system, using the 5 preset programmes or via manual control through the Rocket Espresso paddle system.

Direct water connection or built in water reservoir, an espresso machine designed to deliver spectacular results in the cup, through both stability and flexibility of control parameters.

R NINE ONE FEATURES

- 5 pump pressure profiles + 1 semiautomatic profile (to be set operating the group's paddle)
- Graphic colour touch display
- Permanent magnets volumetric pump for absolutely precise and silent operation
- Bodywork all stainless steel (special order: rubber finishing white or black side and rear panels)
- Boilers all AISI 316L stainless steel made.
- Brew boiler + saturated group assembly: 1.9 litre - 1200 W
- Service boiler: 3.6 litre 1400 W
- Max. power consumption of machine: 1600 W

- 410 x 505 x 430 mm (width x depth x height)
- Weight: 47.4 kg
- Water feed: Hard plumbed operation or pour over operation









BICOCCA

Rocket's relentless pursuit of improvement involves rigorous analysis of new technologies, challenging historical traditions, and embracing innovative experimental methods. The outcome: Bicocca, an espresso machine and experience designed for the most discerning coffee connoisseurs.

The Bicocca's bold architecture is a visual cue to the machines internal engineering that is designed to exceed the needs of even the most demanding home barista.

The design pays homage to it's technical capabilities with an intuitive touch-sensitive interface placed on the upper face of the group head.

This allows even more refined control of the coffee delivery, the cornerstone of professional level performance.Dual stainless steel boilers.

Rotary pump with water reservoir or direct water connection. Stainless steel or matte black finishing options.



BICOCCA FEATURES

- Dual stainless steel boilers of 0.5 litres (brew boiler) and 1.5 litres (service boiler)
- Boiler covering for energy saving
- Rotary pump
- 3.5" touch screen display with new HMI
- 1.8 litre water reservoir or direct water connection option
- Tank reservoir sensor
- New filter holder
- Wattage: 1650 W

- 409 x 465 x 400* mm (width x depth x height)
- Weight: 35 kg
- *including cup frame







R CINQUANTOTTO

Cinquantotto means 58, the new R 58 from Rocket Espresso.

Dual independently operated PID controlled boilers allowing for optimum extraction of any coffee type or roast style. Rocket Espresso inclined boiler technology means precise group temperature adjustment and unprecedented levels of temperature stability.

Commercial grade rotary pump draws from the machines internal water reservoir or allows for the machine to have a direct water connection from the water supply. Machine functions are controlled by the machine touch screen communication pod that now includes an automatic on / off function, your machine is ready to go whenever you need coffee. The communication pod can easily be removed from the machine to retain the aesthetic that is Rocket Espresso.



R CINQUANTOTTO FEATURES

- Dual boilers of 0.58 and 1.8 litres
- PID controlled
- Rotary pump
- Rocket Espresso
 communication pod
- Digital shot timer
- 2.5 litre water reservoir or direct water connection option
- Height adjustable feet
- Stainless steel cup frame as standard
- Wattage: 1600 W

- 310 x 440 x 385* mm (width x depth x height)
- Weight: 29.0 kg
- *excluding cup frame





Giotto & Mozzafiato Cronometro R

Features taken directly from our commercial espresso machine range give the Cronometro machines superior technology that is normally only found in full sized commercial espresso machines.

Now with digital shot timer, PID temperature control, insulated boilers and the Rocket Espresso 9 mm boiler end plates, stability and temperature control is further enhanced.



The use of a rotary pump ensures quiet yet robust pump performance and allows the user to have the machine draw water from the internal machine reservoir or alternatively connect the machine directly to the water supply.

The Cronometro machines are offered in two different body styles, the Giotto or the Mozzafiato.





Cronometro machines are equipped with shot timer as standard.

CRONOMETRO R FEATURES

- Digital shot timer
- Heat exchanger boiler design
- PID control for greater temperature stability
- Boiler capacity: 1.80 litres
- Full sized commercial rotary pump
- 2.5 litre water reservoir or direct water connection option
- Height adjustable feet
- Stainless steel cup frame as standard
- Wattage: 1350 W

- Giotto; 335 x 420 x 400* mm (width x depth x height)
 Weight: 27.8 kg
 *425 mm height with cup frame
- Mozzafiato; 280 x 425 x 400 mm (width x depth x height) Weight: 30.2 kg





Giotto & Mozzafiato Cronometro V

The Cronometro V model is offered in two different body styles, both with heat exchanger PID temperature control technology.

Now with digital shot timer allowing the user to better optimise extraction time. Temperature control is optimised through a PID controller drawing on 4 different signal parameters to ensure stability and optimum results in the cup.



An adjustable temperature display allows the user to select individual brewing temperatures for different coffee types and roast styles.

The Giotto and Mozzafiato Cronometro V machines introduce users to the Rocket Espresso movement for better espresso in the home without compromise.



Cronometro machines are equipped with shot timer as standard.

CRONOMETRO V FEATURES

- Digital shot timer
- Heat exchanger boiler design
- Boiler capacity: 1.80 litres
- Vibration pump
- 2.5 litre water reservoir
- PID control for greater temperature stability
- Height adjustable feet
- Stainless steel cup frame as standard
- Wattage: 1350 W

DIMENSIONS

- Giotto; 335 x 420 x 400* mm (width x depth x height)
 Weight: 23.0 kg
- *425 mm height with cup frame
- Mozzafiato; 280 x 425 x 400 mm (width x depth x height) Weight: 25.4 kg





Pg 15

Porta Via

The Porta Via is the worlds first truly portable espresso machine allowing people to enjoy the Rocket Espresso experience where ever they are.

Travel just got a whole lot more interesting - that 3 star hotel just went to a 5 star.

ACCESSORIES

- Bottomless portafilter
- Rocket flat white cups x 2
- Measuring spoon
- Rocket tamper
- Milk jug 50 ml

- Machine out of case, ready to operate: 200 x 405 x 535 mm (width x depth x height)
- Machine inside case: 245 x 450 x 571 mm (width x depth x height)
- Case (closed with machine inside): 245 x 450 x 550 mm (width x depth x height)
- Weight (case with machine inside): 29.7 Kg
- Volume brew boiler: 470 ml
- Volume steam boiler: 730 ml
- Voltage / Wattage: 220-240V; 50/60 Hz; 1350 W







APPARTAMENTO TCA

Rocket Espresso proudly introduces the all new Appartamento TCA; the next generation of Appartamento with Temperature Control Adjustment.

The Appartamento TCA is the evolution of our iconic Appartamento espresso machine with a modern aesthetic and features that take the Appartamento up a gear.

The newly developed machine functions and improvements deliver an even better coffee experience in the home, raising the benchmark for performance in this category of premium domestic espresso machine. Available in 5 different colour combinations. Classic stainless or matt black machine body with white, black or copper circular side panel insert options. Download the brochure below to find out more. Design by Valerio Cometti+V12 Design.



APPARTAMENTO TCA FEATURES

- Heat exchanger system
- Boiler capacity: 1.8 litres
- Boiler covering for energy saving
- Vibration pump
- Water tank capacity: 2.5 litres
- Tank reservoir sensor
- Wider drip tray
- New porta filter
- Wattage: 1350 W

- 270 x 448 x 358* mm (width x depth x height)
- Weight: 22 kg
- *including cup frame







Appartamento

The Appartamento is a compact espresso machine designed for environments where space is at a premium.

Rocket engineers optimised the chassis and layout of the internal components without compromising on the quality and features you expect from Rocket Espresso.

Available to order with a traditional stainless steel finish or Serie Nera edition, featuring a black stainless body and matching cup frame.

Both stainless and Serie Nera editions have the option of white or copper circular side panel inserts.

APPARTAMENTO FEATURES

- Heat exchanger boiler design
- Boiler capacity: 1.80 litres
- Vibration pump
- 2.5 litre water reservoir
- Wattage: 1350 W

- 274 x 425 x 360* mm (width x depth x height)
- Weight: 20.0 kg
- *including cup frame







Macinatore Giannino

The all new Giannino grinder by Rocket Espresso, combining performance, elegance and attention to detail for the ultimate coffee experience.

GIANNINO FEATURES

- Motor power: 390W for better performance
- New patented 55mm flat burrs with reduced mechanical coupling for a better parallelism – more consistent and uniform grind for optimum coffee extraction
- Micrometric adjustment of grind setting with aluminium knob
- Coffee hopper capacity: 320 gr
- Instant productivity (espresso):
 1,8 2,3 gram/second

- Height-adjustable metal fork
- Silent system technology
- Touch interface
- 3 doses, plus continuous
- Activation button

DIMENSIONS

- 162 x 246 x 400* mm (width x depth x height)
- Weight: 6.8 kg
- *includes bean container

Four body colour options:

- Black / Chrome
- Black / Wood
- Chrome / Black*
- Chrome / Wood*

*New colour





Black/Chrome

Black/Wood

Chrome/Black*

Chrome/Wood*

Macinatore Faustino

The Faustino, is small and compact, but with powerful features for unmatched grinding performance in the domestic category.

FAUSTINO FEATURES

- Motor: 310W | 220-230V @ 50/60Hz | 1380 rpm
- 50mm flat burrs
- Hopper capacity: 320g
- Large adjustment knob for greater grind setting accuracy
- Silent system
- Easy access to the grinding chamber and screwless burrs
- New user interface with 3 programmable doses and continuous dose

- Rapid Setting interface for programmed doses
- "Hands-free" filter holder support and height-adjustable fork
- Eco-friendly packaging.

DIMENSIONS

- 162 x 246 x 388* mm (width x depth x height)
- Weight: 6.9 kg

*includes bean container

Four body colour options:

- Matt Black
- Chrome
- Appartamento White
- Appartamento Copper







Technical Specifications

MODEL	PRESSURE PROFILE SYSTEM	PID PRESSURE CONTROL	SHOT TIMER	TOTAL BOILER CAPACITY (litres)	WATER FEED		WATTAGE	WIDTH MM	DEPTH MM	HEIGHT MM	WEIGHT KG
					HARD PLUMBING	RESERVOIR	WATTAGE				WEIGHT KG
EPICA	Yes	Yes	Yes	5.5 (1.9 + 3.6)	Yes	Yes	220-240V; 50/60 Hz; 1600W	420	505	645*	42.4
R NINE ONE	Yes	Yes	Yes	5.5 (1.9 + 3.6)	Yes	Yes	220-240V; 50/60 Hz; 1600W	410	505	430	47.4
BICOCCA	No	Yes	Yes	2 (1.5 + 0.5)	Yes	Yes	220-240V; 50/60 Hz; 1650W	409	465	400	35.0
R CINQUANTOTTO	-	Yes	Yes	2.38 (1.8 + 0.58)	Yes	Yes	220-240V; 50/60 Hz; 1600W	310	440	385	29.0
Giotto Cronometro R	-	Yes	Yes	1.80	Yes	Yes	220-240V; 50/60 Hz; 1350W	335	420	400	27.8
Mozzafiato Cronometro R	-	Yes	Yes	1.80	Yes	Yes	220-240V; 50/60 Hz; 1350W	280	425	400	30.2



EPICA



R NINE ONE



BICOCCA



R CINQUANTOTTO





*With lever in vertical position



Technical Specifications

MODEL	PRESSURE PROFILE SYSTEM	PID PRESSURE CONTROL	SHOT TIMER	TOTAL BOILER CAPACITY (litres)	WATER FEED		WATTAGE	WIDTH MM	DEPTH MM	HEIGHT MM	WEIGHT KG
					HARD PLUMBING	RESERVOIR	WATTAGE				WEIGHT KG
Giotto Cronometro V	-	Yes	Yes	1.80	No	Yes	220-240V; 50/60 Hz; 1350W	335	420	400	23.0
Mozzafiato Cronometro V	-	Yes	Yes	1.80	No	Yes	220-240V; 50/60 Hz; 1350W	280	425	400	25.4
Porta Via	-	Yes	No	1.20 (0.47 + 0.73)	No	Yes	220-240V; 50/60 Hz; 1350W	200*	405*	535*	29.7
Appartamento TCA	-	No	No	1.80	No	Yes	220-240V; 50/60 Hz; 1350W	270	448	358	22.0
Appartamento	-	No	No	1.80	No	Yes	220-240V; 50/60 Hz; 1350W	274	425	360	20.0





MOZZAFIATO CRONOMETRO V



APPARTAMENTO TCA







PORTA VIA



ROCKET MILANO S.R.L. Via Curiel 13 20060 Liscate Milan, Italy

+39 02 953 513 34 www.rocket-espresso.com